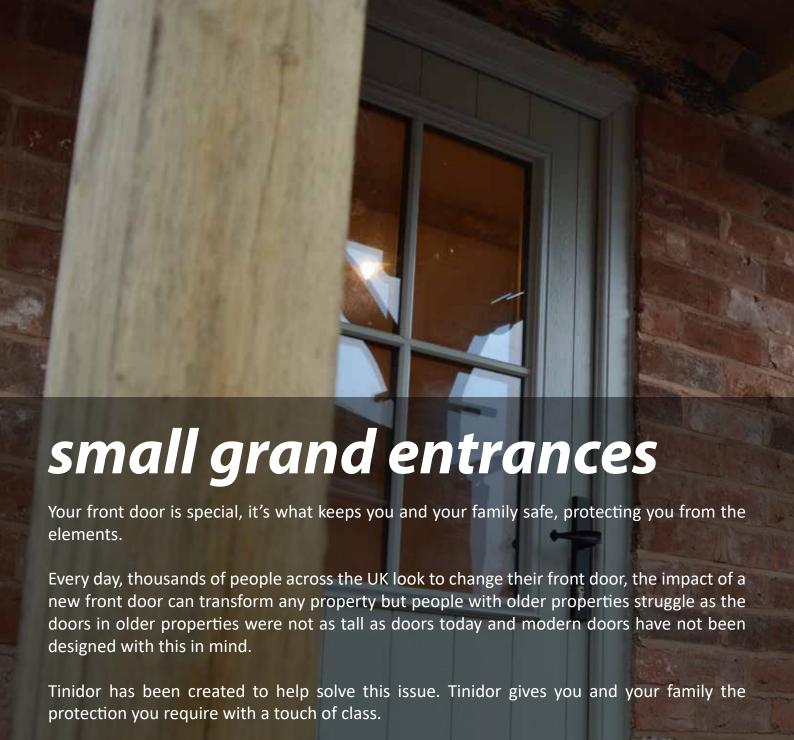


THE SMALL COMPOSITE DOOR



so what's our secret? security is standard... ...not an option

Tinidors secret is its locking system. Unique to *Tinidor*, our special multi-point lock has been designed with the locking points closer this is why we can make shorter doors, but that's not all.

The standard Tinidor lock has five locking points, compared to other composite doors that have three, this is a big boost to the security of your home. These points have been designed as bolts not hooks, the bolt locking system has increased working tolerances, giving it a smoother operation for longer. Combine that with the eleven pin high security Ultion cylinder, the ability to add hinge protection bolts and the solid hardwood core and you have real security.

Automatic locking is provided thanks to the innovative Winkhaus AV3 locking system. This three point hook lock automatically engages its main locking points when you close your door meaning you don't have to lift the handle. In addition it comes with innovative day time latch as standard meaning you can switch off the automatic part of the lock so if you need to pop out to the car or bins and the door slams shut behind you, you won't be locked out.





At Tinidor, security is not an afterthought, as well as our unique locking system all our doors are fitted with Ultion. The moment that Ultion detects forced entry it activates an attack lock directly into the central cam, this is 'Lock Down Mode'. Even if the most determined intruder gets past Ultion's two sacrificial sections they won't get to the attack lock because it is protected deep inside a solid molybdenum core and secured with a dedicated retaining pin. When Ultion is in **Lock Down Mode** your home and family are safe.

£1000 GUARANTEE



IF AN INTRUDER BREAKS INTO YOUR HOME BY SNAPPING THE CYLINDER, ULTION WILL PAY YOU £1000







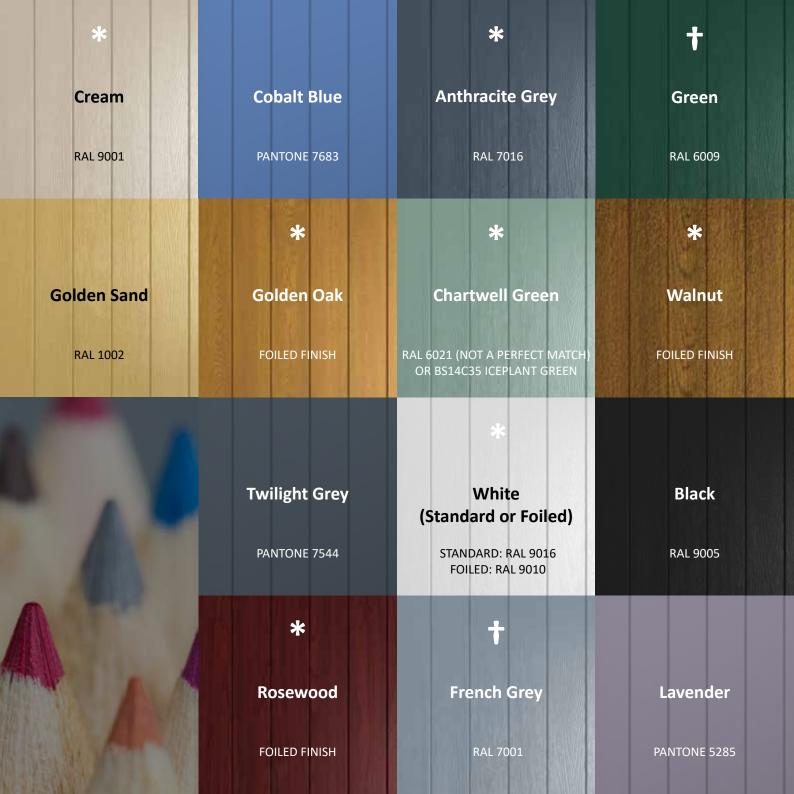
colour options

Adding colour makes a massive difference to how your home looks but also gives people a glimpse into your personality. Black doors can be elegant, powerful, prestigious and are a popular choice for homeowners up and down the country, while white doors give a clean and crisp look to your home. Anthracite or French Grey doors can add a timeless and classic air to you home while blue doors show you to be authoritative and trustworthy. Green doors can suggest a calm, quiet, and soothing household while red doors can show a commanding, dynamic, engaging personality lives there. Our new Lavender door would suggest the homeowners are spirited and young at heart while our natural wood colours like Walnut or Oak can show a rustic and comforting home.

We often use colour to express ourselves and whatever colour you choose for your new door we know it will be perfect for your home. How do we know this? Because you chose it.

^{*}Denotes matching colours for framework.

[†]Denotes matching colours for frame as special order. (Colours to be viewed before order).



Our Classic Range has been designed especially for British cottages



Flint Solid Irish Oak

The stunning tongue and groove appearance of our Classic Range doors make them perfect for that country home look and feel, it is made even more elegant with out traditional range of wrought iron door furniture. We have also added a contemporary twist to the design with the introduction of single or triple diamond shaped glass features to broaden its appearance.



Flint 5
French Grey
Pontomac Glass



Flint Square Chartwell Green Sea Green Glass



Flint Beeston
Walnut
Clear Glass





Flint 3
Cobalt Blue
Clear Star Glass



Flint 4 Oak Square Lead



Flint Square 3

Black
Clear Glass



Flint 1 Anthracite Grey Square Sea Green Glass



Flint 2 Red Diamond Lead Glass





Harlech Cream CFT 2 Glass



Nottingham White Jewell Glass



London Peacock Blue Park Lane Glass



Conway 1 Chartwell Green Elegance Glass



Conway 3 Walnut Simplicity Glass

our traditional styled doors are still our most popular ones

Perfectly suited to both rich colours such as peacock blue as well as traditional woodgrain effects such as walnut. The glazed panels can help shape the visual appearance of the overall door with glass options ranging from the traditional diamond to the more contemporary abstract.





Tenby 4
Green
CTL 31 Glass



Tenby 2
Anthracite Grey
Quad Grey Glass



Ludlow 2
Irish Oak
Potomac Glass

Stafford Red Diamond Red Glass

the Italia collection is our most luxurious composite door



Ancona
Black
CTB 18 Glass

These exclusive designs come with a range of complementary stainless steel designer handles and accessories. There is even the option of handmade Warwick Glass[†], where two pieces are never the same. All Italia doors come with the innovative Winkhaus AV3 auto lock as standard so no need to wind the key to lock your door.



Pisa Red Abstract Glass



Naples Cream Bullseye Glass



Genoa Oak Satin Glass

[†] Because of the nature of Warwick glass and how its made no two pieces are alike. It is also possible for a unit to look completely clear.





Ancona Solid Anthracite Grey

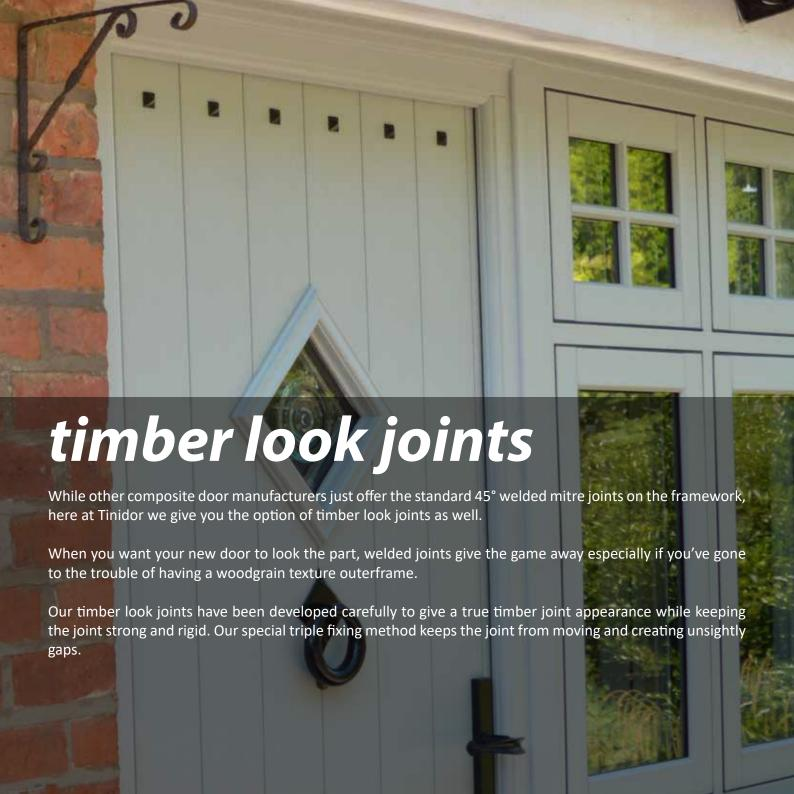


Roma French Grey Satin Glass




Turin Blue Satin Glass





traditional hardware

From a listed property to a country cottage our traditional hardware collection features a range of hand-made door furniture including handles, door knockers and letter plates as well as some decorative items such as studs and hinge fronts all supplied in a black or pewter finish.




modern hardware

The prefect finishing touch to your new front door. Pull handles are a match made in heaven for our Italia range doors. Ideal for giving your home a modern, contemporary look and feel, these handles have proven to be a popular option amongst homeowners with modern properties up and down the country.



standard hardware

Our standard range of door furniture has been carefully selected to add a touch of class to your new front door. Available in a wide range of styles and finishes this is our most popular range of door furniture.




hinges



All our doors come with adjustable flag hinges designed especially for use on composite doors.

All open out doors come with special hinge protectors as standard to help prevent doors being lifted from their hinges.



edgebands

Edgebands are chosen automatically depending on your colour choice. White is fitted as standard, brown on Rosewood and Schwarzbraun when coloured both sides, caramel on Oak and Irish Oak when coloured both sided. For all other dual combinations, white edge is used unless specified on order.







Brown

Caramel

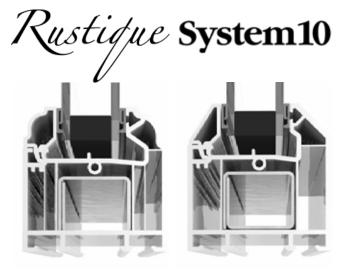




framework

We have two classic profile styles for you to choose from, chamfered (System 10) and sculptured (Rustique) profiles. Both offer superb security features, high energy efficiency and an attractive hand crafted finish.

Both profiles are available in a range of coloured and woodgrain finishes that have been specially selected to suit any home.



thresholds

At Tinidor aluminium thresholds are standard, they are more hard wearing and smaller than the PVCu thresholds that are standard on so many composite doors available on the market. PVCu thresholds are still available though if needed.



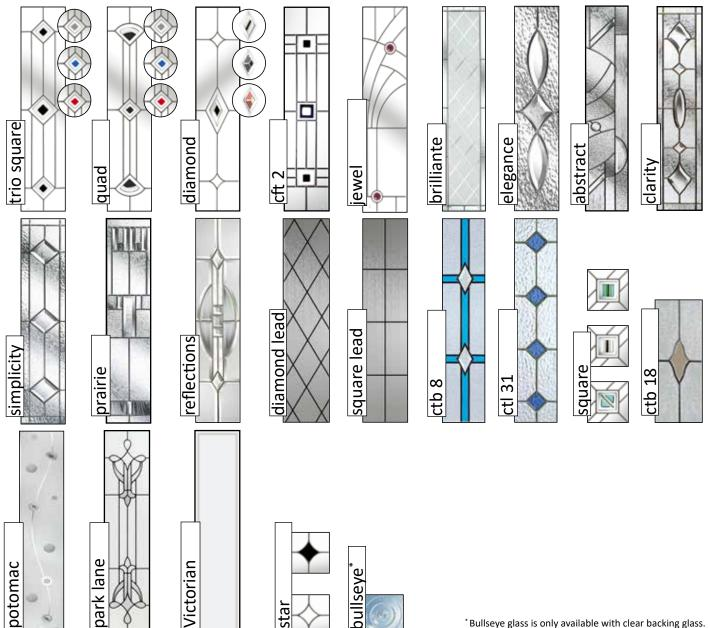
Standard Threshold



AM3-70 Threshold

Available with or without a ramp for Part M

glass options



^{*} Bullseye glass is only available with clear backing glass.

	Flint 1	flint 2/Ancona	Flint 3/Roma	Flint 4/Turin	Flint 5	Flint Beeston	Flint Conway 1	Flint Conway 3	Flint harlech	Flint London	Flint Ludlow	Flint Nottingham	Flint Square	Flint Square 3/Naples	Flint Stafford	Flint Tenby 2	Flint Tenby 4	Genoa	Pisa
Bullseye	•		•										•	•					
Abstract				•		•	•	•	•		•	•			•				•
Brilliante				•		•			•		•	•			•				
CFT 2				•					•		•	•							
Clarity				•			•		•		•	•			•				
CTL 31				•					٠		•	•							
Diamond Black				•		•		•	•		•	•			•				
Diamond Black & White				•				•	•		•	•			•				
Diamond Butterscotch				•		•		•	•		•	•			•				
Diamond Red				•		•		•	•		•	•			•				
Elegance				•		•	•	•	•		•	•			•				
Jewel						•			•		•	•			•				
Prairie				•			•	•	•		•	•				•			
Quad Black				•				•	•		•	•		•	•	•			
Quad Blue				•				•	•		•	•		•	•	•			
Quad Grey				•				•	•		•	•		•	•	•			
Quad Red				•				•	•		•	•		•	•	•			
Simplicity				•		•	•	•	•		•	•			•	•	•		
Trio Square Black				•			•	•	•		•	•							
Trio Square Blue				•			•	•	•		•	•							
Trio Square Grey				•			•	•	•		•	•							
Trio Square Red				•			•	•	•		•	•							
Reflections				•	•	•	•	•	•		•	•			•	•	•		
Potomac				•	•		•		•		•	•							
Park Lane				•	•	•			•	•	•	•			•				
Square Sea Green	•												•	•					
Square Green	•												•	•					
Square Butterscotch	•												•	•					
Star Black	•												•	•					
Star Clear	•												•	•					
CTB 18		•																	
Victorian				•							•								
Diamond/Square Lead	•	•	•	•	•	•	•	•	•	•	•	•	•	•	•	•	•	•	•







energy efficiency

As you would expect from a modern composite door, Tinidor is energy efficient.

The carefully chosen combination of framework, reinforcement and energy efficient sealed glass units combined with the hardwood core of our door leaf, helps us achieve a 1.4W/m²K U-Value meaning it will help keep you and your family warm as well as safe.

Every Tinidor carries a EMark giving you peace of mind when buying your new door.

the technical bit

At Tinidor we're known for our little doors but that doesn't mean we can't make normal size doors too. So we thought we would throw some numbers at you so you know what we can and can't make.

The minimum height we can make a door is 1740mm using the AM3-70 aluminium threshold and no sill (if you want a sill just add 30mm to the height). The maximum door height (not including a top light) is;

Threshold Option	Frame Height
AM3-70	2136mm
Standard Aluminium	2139mm
Low PVCu	2158mm
Standard PVCu	2171mm

The minimum door width depends on the style of door chosen. You have probably noticed some little coloured triangles in the top left hand corner of the door images, these coloured markers link to the table below to help you find out how small it can be made.

	Minimum Width
Green	600mm
Yellow	854mm (800mm special order)
	854mm

The maximum width our doors can be made is 1024mm without a side panel.

for more information of	contact your local installer

www.aztec-windows.com/tinidor @_tinidor_



Every effort has been made to match the colours shown as close as possible to your chosen product. Images of colour swatches will vary slightly to the finished product.

This brochure is designed to give a better idea of the styles and colour options available. We advise that you ask your installer for a free swatch sample.

As part of our policy of continuous improvement we reserve the right to alter specifications without prior notice.

All door designs are representative only and glass positions may be different on the actual product.

Tinidor® is a registered trademark of Aztec Windows (Coventry) Ltd in the UK.